


SUSTAINABILITY KEY PERFORMANCE INDICATORS PROTOCOL
SUSTAINABILITY KPI PROTOCOL 2023



we were

we are transforming for good

we will be



Contents

Overview	02	
Our approach to reporting	04	
Key definitions	06	
Basis for preparation and reporting PMI's Sustainability Index	30	
Product Sustainability	10	
Operational Sustainability	22	

This document at a glance

In 2021, PMI published its inaugural Sustainability KPI Protocol (the Protocol), which explained PMI's approach to reporting and described the newly introduced PMI Sustainability Index (the Index). The first and second editions indicators (KPIs) that comprise the 2022-24 Sustainability Index were selected and weighted, and how the Index achieving our 2025 Roadmap on an annual basis.

This document is the third edition of the Protocol and reflects the most up-to-date information regarding our approach to reporting. In 2023, a new Sustainability Index 2023–25 was introduced. It has 16 KPIs; most are the same as in the 2022-24 Sustainability Index, guided by PMI's 2021 The basis for preparation section incorporates the most recent description of the definition, scope, calculation methodology, and related data management for each KPI that belongs to the Indexes 2022–24 and 2023–25 (further commonly referred as the Index). This Protocol is applicable for the FY 2023 reporting period and should be regarded as a framework and reference guide to help ensure consistency read in conjunction with PMI's Integrated Report 2023, which provides a description of PMI's 2023 performance.

For further information on the structure of

This Protocol will be reviewed periodically to reflect relevant developments, such as changes in business priorities, revised methods of measuring or capturing data, stakeholder feedback, and developments related to mandatory and

Overview

This Protocol establishes a bespoke framework to measure progress on our most material sustainability topics. It clearly defines KPIs that make the connection between our company's purpose, strategic direction, financial performance, and environmental and social considerations. By publishing this Protocol, we aim to provide transparency on how we define key metrics we use to measure how our company is progressing toward achieving its purpose and creating value for its shareholders, as well as other stakeholders.

The introduction of PMI's first Sustainability KPI Protocol in 2021 permitted the development of a bespoke Sustainability Index (the Index) to measure progress toward our 2025 goals.

The Protocol ensures the Index comprises measurable, comparable, and verifiable KPIs, which allows shareholders and other stakeholders to assess and track progress in a consistent manner over time. Moreover, this objective, quantifiable, and robust data-driven approach to measuring sustainability performance allows us to link it to our company's long-term executive compensation scheme as of the 2022–2024 performance share units (PSUs) performance cycle, and going forward. In addition, the Protocol offers the necessary basis to expand the scope of our external verification, helping build preparedness for anticipated regulatory requirements, including the need for external verification, increasing shareholders' and other stakeholders' confidence in our reporting.

This document reflects the latest information regarding the definition, scope, calculation methodology, and related data management for each of the KPIs that comprise the Index. Within this context, we continue to refine our approach and systems to manage nonfinancial data and enhance their robustness and reliability. This enables us to ensure the nonfinancial data we disclose are reliable, comparable, and meaningful, allowing shareholders and other stakeholders to assess and track progress in a consistent manner over time.

We recognize that, unlike financial accounting standards, currently there are no globally recognized practices for measuring and evaluating nonfinancial performance. On the other hand, we see an increased number of geographies where nonfinancial reporting becomes standardized and mandatory.

In the coming years, we seek to make this standards available online, independent from our Index or annual Sustainability KPI Protocol and review regularly. Further, we plan to expand to cover a larger set of our priority metrics, notably those that are bespoke to PMI and are linked to PMI's most material sustainability topics, but not covered by external reporting requirements or rating agencies.



"As sustainability matures and gains importance inside and outside our company, the question of how to measure sustainability performance is something that remains top of mind. There is a need for greater transparency. more robust methodologies, and better clarity on definitions and assumptions. We have long expressed our support for more rigor in sustainabilityrelated reporting and certainly welcome recent developments leading to more consistency in standards under strong governance frameworks. Our intention in developing the concept of a Sustainability KPI Protocol was to contribute toward the measurement of sustainability performance, noting that metrics are often unique to each company's strategy and materiality. PMI's sustainability KPI Protocol and Sustainability Index act as a tool to engage employees at all levels of the organization, support program owners by ensuring key sustainability initiatives are prioritized, and act as a vessel through which we continue to build capabilities within our finance, IT, and risk functions regarding the management of sustainability performance. Externally, it allows us to communicate with rigor, accuracy, and credibility our annual progress, using a robust, datadriven approach to managing our most material sustainability-related risks."

Our approach to reporting

Reporting process

PMI measures and reports sustainability performance primarily through its annual Integrated Report, available on PMI.com, and on an ad hoc basis in other external communications.

Consistent with our sustainability materiality assessment conducted in 2021 and refreshed in 2023, our reporting includes data points related to all our most material sustainability topics, including but not limited to the KPIs described in further detail in this document. To prepare our annual Integrated Report, data is collected through a central repository and approved by dataowners through a system workflow prior to publication.

Scope

Data and information reported in our annual Integrated Report cover all PMI subsidiaries globally unless explicitly stated otherwise.

Newly acquired subsidiaries, partially or fully owned by PMI, are included in our reporting as soon as the appropriate processes and systems are implemented to enable consistent data collation and group-level consolidation.

Additionally, operations or products related to joint ventures, partnerships, or license agreements are excluded from the scope of all performance measures, unless otherwise indicated.

Following the deconsolidation of PMI's Canadian subsidiary, Rothmans, Benson & Hedges Inc. (RBH), effective March 22, 2019, PMI reports the volume of brands sold by RBH for which other PMI subsidiaries are the trademark owner. These include HEETS, Next, Philip Morris, and Rooftop.

Reporting period

The reporting period for our Integrated Report is aligned to our financial calendar and extends from January 1 to December 31 of any given year, unless otherwise stated in the selected KPIs' details and indicated with appropriate footnote in PMI's Integrated Report.

Restatement of nonfinancial data

To ensure consistency, comparability, and accuracy in our year-on-year reporting, we may restate previously reported data to reflect KPI definition, methodology, or scope changes, if the impact is material. Restatements are considered material if they improve quality of data and facilitate performance comparison, account for changes in the company's footprint, or if a material variance in prior years' reported data is identified. Prior to restating historical data, both the business owner and sustainability controlling group are accountable for assessing the materiality of the change and approving the restatement. Whenever we restate historical data, we provide an appropriate footnote explaining the change in PMI's annual Integrated Report.

Uncertainty and estimates

We make every effort to capture all relevant data globally, often working with our partners along our value chain to collect reliable primary data. However, it may not always be feasible or practical to do so, particularly for data connected with activities that are outside our direct or indirect control. This Protocol therefore contains descriptions where such occasions require us to make estimates and assumptions.



"Our nonfinancial disclosures have been evolving from initially being voluntary to become driven by mandatory regulatory requirements and external stakeholder expectations. To address this, we have begun collaborating with our Sustainability function to develop a robust internal control framework for nonfinancial reporting, leveraging our well-established existing internal controls practices and standards. The partnership between our Internal Controls and Sustainability functions aims to embrace a notion of "assurance-by-design" to establish from its onset trustworthy and transparent nonfinancial disclosures."

Data integrity

To ensure that the data we report are measured consistently, from year-to-year, with a clearly defined scope and calculation methodology, the KPIs described in the Protocol are supported by detailed internal standards.

In 2023, we continued working with our Internal Controls function to review these standards and strengthen our KPI definitions, data management processes, and controls. Each of these standards is assigned an owner, who is a subject-matter expert from the relevant business function and is responsible for ensuring the standards are reviewed and updated periodically to reflect any significant changes. The recently established Nonfinancial Disclosures Assurance team has conducted independent audit reviews and delivered strategic guidance on preparing for external verification through holistic "Auditability Principles" to support our commitment to transparency and accountability. The "Basis for Preparation and Reporting" section of this Protocol summarizes these internal standards and is intended to provide external stakeholders with transparency as to our reporting methodology. This document shall be reviewed periodically to reflect any material updates to internal standards.

We will build on this foundation in the coming years, further embedding the management of nonfinancial risks and data across our business functions. This will allow us to expand the number of our sustainability metrics being externally assured and further integrate sustainability considerations into business decisions and processes.

Independent Verification

At PMI, we recognize the important role that external reviews of our data disclosures play in our reporting process. Such reviews not only increase the credibility of our reporting but support us in continuous improvement of our internal data management processes. In line with regulatory developments, we will expand the coverage of external verification on our nonfinancial metrics, focusing on our most material sustainability topics.

For the 2023 reporting year, a selection of our financial and nonfinancial Business Transformation Metrics (read more here), indicators related to environmental health and safety (EHS) of our operations, and our greenhouse gas (GHG) emissions data were externally assured (see Scope 1 and 2, and Scope 3 assurance reports on PMI.com and here). The primary reason we have started with the assurance of these metrics is that they either pertain to our most material topics or we have significant historical data which has enabled us to develop robust reporting systems. Moreover, the Business Transformation Metrics have been consistently reported externally in our Integrated Report and investor materials and used in our Business Transformation-linked Financing Framework published in 2021.



"Where our specific sustainability-related risk management practices were initially deployed on a voluntary basis, recent developments in response to emerging regulatory requirements demanded further collaboration among our sustainability and risk teams. In 2023, we continued seeking ways to leverage our enterprise risk management practices to embed environmental and social matters, and we set up a specialized team to support and deliver assurance on nonfinancial disclosures."

Key definitions

Adult - A person who is of legal age to purchase tobaccoor nicotine- containing products or, where no such age is defined in applicable law, is at least 18 years old.

Aerosol – Gaseous suspension of fine solid particles and/or liquid droplets.

Agricultural Labor Practices (ALP) code - PMI's code which defines the labor practices, principles, and standards PMI expects from all tobacco farms with which PMI or PMI third-party leaf suppliers have contracted to grow tobacco. Further details can be found here.

Combustible tobacco products – The term PMI uses to refer to cigarettes and other tobacco products that are combusted.

Combustion – The process of burning a substance in oxygen, producing heat and often light.

Contracted employee – We define a contracted employee as an employee who is under the direct supervision of PMI employees but employed by a temporary employment agency.

Contractor – We define a contractor as a person employed by or working on behalf of a third-party company contracted by PMI, who remains under the direct supervision of his or her employer rather than PMI and who is often involved in project-specific or outsourcing arrangements.

E-vapor product – Electrical product that generates an aerosol by heating a nicotine or non-nicotine containing liquid, such as electronic cigarettes (or "e-cigarettes").

Good Agricultural Practices (GAP) – A set of internally developed principles and measurable standards that serve as a guideline for all those who grow and supply tobacco to PMI, organized under four pillars: Governance, Crop, Environment, and People. The Agricultural Labor Practices (ALP) code forms the people pillar of the GAP code. Further details can be found here.

Heated tobacco units or HTUs – The term we use to refer to heated tobacco consumables, which include the company's BLENDS, DELIA, HEETS, HEETS Creations, HEETS Dimensions (defined collectively as HEETS), SENTIA, TEREA and TEREA CRAFTED, and TEREA Dimensions, as well as the KT&G-licensed brands, Fiit and Miix (outside of South Korea). HTUs also include zero-tobacco heat-notburn consumables (LEVIA).

Integrated Production System (IPS) - PMI sources tobacco directly through our leaf operations or through third-party leaf suppliers who contract farmers directly. IPS refers to a set of processes and ways of working between third-party leaf suppliers/PMI leaf operations and contracted farmers, from the start of crop planning until tobacco is processed and packed. Importantly, IPS requires third-party leaf suppliers to have a commercial contract with farmers; tier 2 farmers (not directly contracted) or tobacco purchased on the auction floor is outside the scope of IPS. IPS also provides technical support, provision of crop inputs and financial services to contracted farmers.

Philip Morris International — Sustainability KPI Protocol 2023

Markets – The taxonomy used in our reporting is aligned with PMI's financial reporting systems. For the purposes of reporting shipments and financial results, multiple small countries may be grouped into one market (e.g., market France includes countries France and Monaco, and market Switzerland includes countries Switzerland and Liechtenstein), or one country may be split into multiple markets (e.g., country Spain is reflected as markets: Spain Mainland, Canary Islands, and Ceuta & Melilla).

Other tobacco products (OTP) - Primarily include roll-your-own and make-your-own cigarettes, pipe tobacco, cigars, and cigarillos, and does not include smoke-free products.

Performance share units (PSUs) – A type of long-term variable equity award which are intended to motivate our executives to align incentives that enhance sustainable shareholder value and strengthen the Company over the long term. For further details see our proxy statement.

PMI - Refers to Philip Morris International Inc. and its subsidiaries. Trademarks and service marks that are the registered property of, or licensed by, the subsidiaries of PMI, are italicized.

PMI heat-not-burn products (also referred to as PMI heated tobacco products) - Include licensed KT&G heat-not-burn products.

PMI leaf operations – Refer to our PMI affiliates with a vertically integrated tobacco leaf supply chain that contract tobacco farmers directly.

Reduced-risk products or RRPs – The term PMI uses to refer to products that present, are likely to present, or have the potential to present less risk of harm to smokers who switch to these products versus continuing smoking. PMI has a range of RRPs in various stages of development, scientific assessment, and commercialization. PMI's RRPs are smoke-free products that contain and/or generate far lower quantities of harmful and potentially harmful constituents than found in cigarette smoke.

Responsible Sourcing Principles (RSPs) – A set of sustainability principles which PMI expects all its suppliers to implement diligently. These principles are aligned with globally recognized standards, such as the UN Guiding Principles on Business and Human Rights, the Ten Principles of the UN Global Compact, and the relevant International Labor Organization (ILO) Conventions. Further details can be found here.

Smoke – A visible suspension of solid particles, liquid droplets, and gases in air, emitted when a material burns.

Smoke-free product consumables – The term PMI uses to refer to heated tobacco units used with heat-not-burn products, e-vapor disposables, cartridges containing e-liquids that are used for e-vapor products, and oral nicotine products including snus and nicotine pouches.

Smoke-free product devices – The term PMI uses to refer to its electronic smoke-free devices (heat-not-burn (HNB) and e-vapor), to be used with smoke-free product consumables.

Smoke-free products or SFPs - The term PMI primarily uses to refer to all of its products that are not combustible tobacco products, such as heat-notburn, e-vapor, and oral nicotine. In addition, SFPs include wellness and healthcare products as well as consumer accessories such as lighters and matches.

Sustainable Tobacco Supply Chain (STSC) framework

- This approach, introduced in 2022, focuses on the full life cycle of tobacco production and targets actions toward the tobacco we purchase and use in our products. It introduces the concept of eligible farm base, a preselection of farmers from PMI's suppliers' farm base, who may supply tobacco to PMI, as defined below.
- **1. Total farm base of contracted farmers:** All contracted tobacco farmers who are by default subject to our ALP program and thus farm-by-farm monitoring. Only a subset of these contracted farmers end up supplying tobacco used in PMI's packed products, with the remainder providing tobacco to other companies.
- **2. Eligible farm base of contracted farmers:** The eligible farm base is composed of that subset of tobacco farmers who have been preselected by suppliers based on their compliance with PMI's ALP Code requirements. This preselection takes into consideration farmers' past year performance related to addressing child labor or forced labor issues, minimum wage payment, decent accommodation for workers, and access to personal protective equipment (except for newly contracted farmers for which such information is not available).
- **3. Contracted farmers supplying tobacco to PMI:** This corresponds to the portion of the eligible farm base whose tobacco is, ultimately, included in PMI's products.

Wellness and healthcare products - Primarily consist of products associated with inhaled therapeutics and oral and intra-oral delivery systems that are included in the operating results of PMI's new Wellness and Healthcare business. Vectura Fertin Pharma.

For further terms and acronyms used in our reporting, please see the glossary on pages 208 to 212 of PMI's 2023 Integrated Report.

Basis for preparation and reporting of PMI's Sustainability Index (2023)

This basis for preparation and reporting provides external stakeholders with a summarized version of PMI's internal standards for each KPI included in PMI's Sustainability Index.

These internal standards have been developed to ensure alignment on how we define success, measure progress, and ensure accountability and governance. Accordingly, the content below includes relevant definitions, KPI descriptions, scopes, calculation methodologies, data estimates and assumptions, data collection processes, data management and governance, and data verification details for each KPI.

This document has been structured in alignment with the PMI Sustainability Index; the KPIs are organized by performance measure (i.e., Product Sustainability and Operational Sustainability) and linked to their corresponding strategies.

This section provides an overview of the Sustainability Index 2022-24 and 2023-25 structures, including the assignment of each of the KPIs described in this document to respective indexes.

PMI is gradually working on including newly acquired subsidiaries in reporting as soon as the appropriate processes and systems are implemented to enable consistent data collation and group-level consolidation. The respective Sustainability Index aspirations gradually incorporate Swedish Match - reflecting our process readiness of integrating the data of that recently acquired subsidiary.

			Sustainability Index	Sustainability Index/PSU Cycle	Swedish Match inclusion in 2023 performance*
		Purposefully phase out cigarettes	Smoke-free product shipment ratio (smoke-free/total) ⁰	2022-24	Yes
	93		Adjusted net revenues ratio (smoke-free/total) ⁰	2022-24/2023-25	Yes
MPACT		Maximize the benefits of smoke-free products	Number of markets where smoke-free products are available for sale⁰	2022-24/2023-25	Yes
			Proportion of markets where smoke-free products are available for sale that are low- and middle-income markets ⁰	2022-24/2023-25	Yes
	ШШ		Total number of users of PMI smoke-free products (in millions) ⁰	2022-24	Yes
			Proportion of shipment volume covered by markets with youth access prevention programs in place in indirect retail channels	2022-24/2023-25	No
DUCT IM	-83	Seek net positive impact in wellness and healthcare	Annual net revenue from wellness and healthcare products (in billion USD) ⁰	2022-24	n/a
PRODU		Reduce post-consumer waste	Proportion of shipment volumes covered by markets with anti-littering programs in place for combustible cigarettes	2022-24/2023-25	n/a
			Proportion of shipment volume covered by markets with end-of-life take-back programs in place for smoke-free consumables	2022-24/2023-25	No
			Proportion of PMI smoke-free devices with eco-design certification	2022-24/2023-25	n/a
			Cumulative number of smoke-free electronic devices refreshed or repaired since 2021 (in thousands)	2022-24/2023-25	n/a
	Product Sustainability performance				
	202	Foster an empowered and inclusive workplace	Proportion of women in senior roles	2022-24/2023-25	No
OPERATIONAL IMPACT			Proportion of PMI employees who have access to structured lifelong learning offers	2022-24/2023-25	No
	/ 七	Improve the quality of life of people in our supply chain	Cumulative number of human rights impact assessments conducted since 2018, with findings addressed	2022-24/2023-25	No
			Prevalence of child labor among contracted farmers supplying tobacco to PMI	2022-24/2023-25	No
			Proportion of contracted farmers supplying tobacco to PMI who make a living income	2022-24/2023-25	No
	Tackle climate change	Tackle climate change	Net carbon emissions in scope 1+2 (in thousands of metric tons) ^o	2022-24/2023-25	Yes
			Absolute carbon emissions reduction in scope 3 versus 2019 baseline (in line with science-based target)	2022-24	Yes
		Absolute carbon emissions reduction in scope 3 FLAG versus 2019 baseline (in line with science-based target)	2023-25	Yes	
		Preserve nature	Proportion of tobacco purchased at no risk of deforestation of managed natural forest and no conversion of natural ecosystems	2022-24/2023-25	No
	Operat	tional Sustainability performance			

^{*} This reflects if Swedish Match performance is included in the KPI calculation: $\label{eq:Yes-included} Yes-included; n/a-not applicable when the KPI is not pertinent to Swedish Match (e.g., Swedish Match does not have smoke-free devices).$

 $[\]Diamond$ Indicates metric has been subject to external verification in 2023.

Purposefully phase out cigarettes

1 Smoke-free product shipment ratio (smoke-free/total)



KPI description

PMI is committed to developing better alternatives to cigarettes and accelerating smoking prevalence decline by providing broad access to sciencebased smoke-free products for adult smokers who wouldn't otherwise quit smoking, while purposefully working to phase out cigarettes. A key measure to track progress in that regard is the proportion of our total shipment volume represented by smoke-free consumables shipment volume.

Definitions

Smoke-free product shipment volume Shipment volume of PMI smoke-free product consumables that can be expressed in cigarette equivalent units, such as heat-not-burn, e-vapor, and oral nicotine.

Combustible tobacco product shipment volume Shipment volume of PMI combustible tobacco products.

Total shipment volume Includes PMI's combustible tobacco product shipment volume and smoke-free product shipment volume.

Scope

Included All shipment volumes of consumables (smoke-free and combustible tobacco products) that can be expressed in cigarette equivalent units, and are recorded within the reporting period, to all PMI markets.

Philip Morris International — Sustainability KPI Protocol 2023

Excluded Shipment volumes of smoke-free devices, and wellness and healthcare products.

Calculation methodology

Smoke-free product shipment ratio (smoke-free/total) is calculated as:



Estimates and assumptions PMI shipment volume is reported based on the cigarette equivalent unit of each product. We convert OTPs and smoke-free product consumables into cigarettes equivalent by predefined conversion rates.

Data management

Shipment volumes data are recorded in PMI's financial systems on a monthly basis.

Data Verification The smoke-free product shipment ratio (smoke-free/total), as published in PMI's 2023 Integrated Report, has been assured by PwC (limited assurance).



2 Adjusted net revenue ratio (smoke-free/total)

KPI description

PMI is transforming its business, aiming to phase out cigarettes and shifting toward becoming a smoke-free product company while also expanding into a broader lifestyle, consumer wellness, and healthcare company. The proportion of revenue we derive from smoke-free products is a key indicator of the Company's transformation.

Definitions

Net revenues The term refers to PMI's operating revenues from the sale of our products, including shipping and handling charges billed to customers, net of sales and promotion incentives, and excise taxes if applicable.

Adjusted net revenue Management reviews net revenues on an adjusted basis, which excludes special items that may distort underlying business trends.

Net revenues related to smoke-free products Represent operating revenues from the sale of non-combustible tobacco products, including shipping and handling charges billed to customers, net of sales and promotion incentives, and excise taxes, if applicable. These net revenue amounts consist of the sale of all of our products that are not combustible tobacco products, such as heat-not-burn, e-vapor, and oral nicotine, also including wellness and healthcare products, as well as consumer accessories such as lighters and matches.

Net revenues related to combustible tobacco products The operating revenues generated from the sale of these products, including shipping and handling charges billed to customers, net of sales and promotion incentives, and excise taxes. These net revenue amounts consist of the sale of our cigarettes and other tobacco products that are combusted. Other tobacco products primarily include roll-your-own and make-your-own cigarettes, pipe tobacco, cigars and cigarillos and do not include smoke-free products.

Total adjusted net revenue Refers to the combined total of net revenues related to smoke-free products and net revenues related to combustible tobacco products.

Scope

Included Net revenues includes all those recognized within the reporting period by PMI as disclosed in our Annual Report on Form 10-K and Year-End Earnings Release.

Excluded Special items.

Calculation methodology

Adjusted smoke-free net revenue ratio is calculated as:



Data management

For further details on our reporting of revenues, please refer to our 10-K filings and Investor Relations materials.



Data Verification The adjusted net revenue ratio (smokefree/total), as published in PMI's 2023 Integrated Report, has been assured by PwC (limited assurance).







Maximize the benefits of smoke-free products





3 Number of markets where PMI smoke-free products are available for sale

KPI description

The indicator refers to the number of markets where PMI smoke-free products are available for sale to adult consumers, wherein both the PMI smoke-free product consumables and PMI smoke-free product devices (for platforms which require both to operate and be used as intended) are commercialized.

Definitions

Available for sale When PMI products are available for general sale in the market, through direct retail, indirect retail, or e-commerce.

General sale Commercial initiative by which PMI provides PMI products to adult consumers in exchange for monetary value or other considerations, including activities such as sale-forpurchase, renting, leasing, lending, and loaning. Adult consumers must have access to PMI products without any purchase restrictions imposed by PMI that go beyond local regulations (e.g., club membership, registration, etc.).

In-market sales Sales to the retail channel, depending on the market and distribution model.

Scope

Included All markets that commercialize at least one variant of PMI smoke-free products and all distribution channels

Excluded Any market commercializing only combusted tobacco products and/or wellness and healthcare products.

Calculation methodology

The count of markets where smoke-free products are available for sale, based on the market status at the end of each calendar year (December 31). Markets are reported as per the taxonomy defined in PMI's financial reporting system and aligned to our Annual Report on Form 10-K.

Data management

In-market sales as reported in the PMI's volume reporting system. The list of markets where PMI smoke-free products are available for sale is first validated by each region, and then approved centrally.

Data Verification The number of markets where PMI smoke-free products are available for sale, as published in PMI's 2023 Integrated Report, has been assured by PwC (limited assurance).



See the independent practitioner's limited assurance report on pages 203 to 205 of PMI's Integrated Report 2023

4 Proportion of markets where PMI smoke-free products are available for sale that are low- and middle-income markets

KPI description

To track progress on broadening access to PMI smoke-free products in different geographies with varying levels of income, PMI reports on the proportion of low- and middle-income markets where PMI smoke-free products are available for sale, out of the total number of markets where PMI smoke-free products are available for sale.

Read more about broadening access in PMI's Integrated Report

Definitions

Low- and middle-income markets Markets comprising countries classified by the World Bank as low- and middle- income economies based on Gross National Income per capita; or where no World Bank classification exists, those with Gross National Income per capita below the World Bank low- and middleincome country threshold.

Scope

Included All markets where PMI smoke-free products are available for sale (see KPI number 3), considering the exclusion below.

Excluded PMI Duty-Free market is excluded in the incomelevel classification.

Calculation methodology

Proportion of markets selling PMI smoke-free products which are low- and middle-income markets is calculated as:



Estimates and assumptions In case the Gross National Income per capita parameter is not available, PMI may determine alternative parameters as a substitute (e.g., GDP per capita). The classification of each market between income levels is performed based on the latest available World Bank report.

Data management

As per above, reporting on the number of markets where PMI smoke-free products are available for sale. Country Income Level reports to be extracted from World Bank website.

Data Verification The proportion of markets where smokefree products are available for sale that are low- and middleincome markets, as published in PMI's 2023 Integrated Report, has been assured by PwC (limited assurance).



See the independent practitioner's limited assurance report on pages 203 to 205 of PMI's Integrated Report 2023





5 Total number of users of PMI smoke-free products

KPI description

Our priority is to address the health impacts associated with smoking by offering science-based smoke-free alternatives that have been proven to be a better choice than cigarettes for those adults who would otherwise continue to smoke. Accordingly, the impact on society of the Company's transformation, namely shifting our product portfolio toward smoke-free products, can be measured by the number of adult smokers or nicotine users who have become users of our smoke-free products.

Definitions

Total smoke-free product users The estimated number of legalage (minimum 18 years) users of PMI heat-not-burn products, for which PMI HTUs represented at least a portion of their daily tobacco consumption over the past seven days.

Scope

Included HNB products, including licensed KT&G HNB products and HTUs.

Excluded E-vapor products, nicotine pouches, or any other smoke-free products are currently not considered in our users calculation.

Calculation methodology

The user metrics reflect PMI estimates, which are based on consumer claims and sample-based statistical assessments with an average margin of error of +/-5% at a 95% Confidence Interval in key volume markets. The accuracy and reliability of IQOS user metrics may vary based on individual market maturity and availability of information.

Data management

The estimations of users are performed monthly at a market level and are approved by the finance management team of each market, and then additionally validated and approved by regional teams. The global estimations of total PMI smoke-free product users are the sum of the individual markets' estimations, which are validated and consolidated centrally.

Data Verification The total number of users of PMI smoke-free products, as published in PMI's 2023 Integrated Report, has been assured by PwC (limited assurance).



See the independent practitioner's limited assurance report on pages 203 to 205 of PMI's Integrated Report 2023



KPI description

The global youth access prevention (YAP) requirements included in our Marketing Codes apply to all our commercial activities, even when not required by local laws, with the aim to reduce the likelihood that our products and related consumer communications reach or be particularly appealing to youth. A fundamental requirement is that a consumer's age must be verified before they can purchase our products, ensuring they are of legal age to purchase or at least 18 years old (in markets without a minimum legal age). The methods used to age-verify adult consumers vary by channel. In our indirect retail channels, which account for the vast majority of retail outlets that sell our products, PMI aims to deploy robust YAP programs.

By targeting indirect retail channels, the impact of these programs can reach a wider scope than those covered by the requirements of our Marketing Codes, which apply where we engage retailers directly. The activities required by our YAP programs are comparable with those provided in our Marketing Codes. These programs support our affiliates to work with the indirect retail universe to guard against the sale of our products to underage purchasers.

To be considered as having a YAP program in place, a market must deploy the three mandatory pillars of the YAP program as outlined in the below on page 16. The required number of indirect point of sale (POS) to be covered by each pillar, referred to as "reachable coverage," varies for the different activities (e.g., some require a physical visit to the POS, while other activities can be deployed digitally).

Definitions

Digital trade engagement tool PMI's global platform or any other digital tool used to communicate and engage with trade

Field force automation systems Systems that support field force daily operations.

Point of sale (POS) And indirect retail point of sale where PMI products are sold to end consumers.

Point of sale materials (POSM) Such as stickers and other materials, which are placed at the point of purchase and visible to adult consumers.

Registered POS Includes all POS captured in the digital trade engagement tool.

Selling universe Estimated number of indirect retail POS within a market in which PMI products are sold.

Total shipment volume Includes cigarettes, OTPs, and smokefree product consumables. It is defined as the combined total of combustible tobacco products shipment volume and smoke-free product consumables shipment volume.

White Space Market (WSM) is a market where PMI products are sold without PMI having direct operations (local affiliate). Depending on the commercial influence PMI may have on the distributor/third party, WSM is divided into two clusters:

- WSM Cluster 1 markets where PMI has influence through distributors or third parties to deploy commercial activities such as YAP.
- WSM Cluster 2 markets where PMI has minimal or no influence on implementation of commercial activities such as YAP.











Pillars of PMI's YAP program in indirect retail channels

Pillar	Description	Reachable coverage
Trade communication	Letter from PMI affiliate to POS owner or operator	All third-party retailers for which PMI has either a physical or email address
Trade education	Online or physical training sessions to POS/retailers' staff	All POS covered by field force or registered in digital trade engagement tool
Point of sale materials placement	Temporary printed materials, such as stickers, placed at the POS	All POS that are in scope of PMI or third-party sales force coverage

Scope

Included All indirect retail channels, whether directly engaged by PMI (i.e., covered by PMI Marketing Codes) or otherwise. All markets in which PMI commercializes combustible or smoke-free products are included in scope, whether PMIdeveloped products or third-party products that PMI sells through license agreement. Additionally, China, where we have a strategic cooperation agreement with China National Tobacco Corporation (CNTC), is included in scope.

Excluded PMI Duty-Free market, although this channel continues to be in scope of PMI's marketing codes; the U.S., where PMI is currently working on the implementation of its standard measures: WSM Cluster 2.

Calculation methodology

Proportion of shipment volume covered by markets with youth access prevention programs in place in indirect retail channels is calculated as

Estimates and assumptions For each of the three pillars, markets are required to quantify the number of reachable POS. The reachable POS defined by the markets represents a portion of the total selling universe, which, due to various geographic, distribution model, and logistic reasons, differs market by market.

On an annual basis markets are evaluated for compliance with the requirements of PMI's YAP program. If markets have met at least 90 percent of the reachable coverage for each pillar, the shipment volume for the full calendar year, January 1 through December 31, is considered as being covered by YAP programs.

Data management

Data on shipment volumes, by market, are extracted from PMI's financial reporting systems.

Pillar 1: PMI affiliates have local databases in which the physical or email addresses of the POS in their markets

Pillar 2: PMI's Central Commercial function maintains a Global Digital Trade Engagement platform for all registered POS and markets maintain the platform in terms of educational content.

Pillar 3: The lists of POS in scope of PMI or third-party sales force coverage are maintained in local sales force automation systems.

For each market, the YAP plans are approved, implemented, and evaluated on an annual basis. Specifically, by May 1 of each calendar year, the YAP plans for each market are approved by the Company's regional and global teams. In the first guarter of the following year, each market is evaluated by the regional teams' function to determine if the actual deployment of the YAP program in the preceding year met the minimum requirements. The regions consolidate results of each market to determine the total PMI shipment volume to markets that have YAP programs in place and the central team consolidates global results.

Seek net positive impact in wellness and healthcare





KPI description

PMI aims to completely replace cigarettes as soon as possible with smoke-free products that are scientifically substantiated to be less harmful than smoking and to evolve in the longer run into a broader lifestyle, consumer wellness, and healthcare company. Accordingly, with a strong foundation and significant expertise in life sciences, in February 2021 we announced our ambition to expand into wellness and healthcare areas and deliver innovative products and solutions that aim to address unmet consumer and patient needs.

Definitions

Net revenues from wellness and healthcare Represent operating revenues generated from the sale of products primarily associated with inhaled therapeutics, and oral and intra-oral delivery systems that are included in the operating results of PMI's new Wellness and Healthcare business, Vectura Fertin Pharma.

Scope

Included Net revenues from wellness and healthcare includes all those recognized within the reporting period by PMI as disclosed in our Annual Report on Form 10-K and Year-End Earnings Release.

Excluded n/a

Calculation methodology

Absolute annual net revenue from wellness and healthcare segment.

Data management

For further details on our reporting of revenues, please refer to our 10-K filings and Investor Relations materials.



Data Verification The annual net revenue from wellness and healthcare as published in PMI's 2023 Integrated Report, has been assured by PwC limited assurance.

See the independent practitioner's limited assurance report on pages 203 to 205 of PMI's Integrated Report 2023





Reduce post-consumer waste



8 Proportion of shipment volume covered by markets with anti-littering programs in place for combustible cigarettes

KPI description

To address the issue of cigarette butt littering, PMI has established global guidelines harmonizing the deployment of anti-littering (AL) programs in the markets where it operates. These programs are driven and implemented by our affiliates and focus on driving behavior change through awareness-raising initiatives. While we have set minimum criteria for a market to be considered as having a program in place, our guidelines also accommodate differences between markets, socioeconomic and cultural reality, consumer norms, and regulatory environment.

For a market to be accounted for as having an AL program in place, it must deploy at a minimum one "Reach" activity and one "Impact" activity per year, defined as follows:

Reach

Communication activities with a meaningful reach, delivering a littering prevention message directly to legalage smokers (LAS) and/or point of sales (POS). Accepted activities include on-pack messaging, limited pack editions, anti-littering communications which can be accessed by links printed on the pack, digital trade engagement campaigns, and placement of POS materials.

Impact

Corporate campaigns and partnerships aimed at making littering socially unacceptable. They could be deployed nationally or focus on key areas clearly identified as priority, to support behavior change and/or provide concrete solutions. Examples of Impact activities involving events and partnerships raising awareness of the issue include the corporate online platform "Our world is not an ashtray." analyses to identify cigarette butt littering hotspots, and local or global partnerships or initiatives.

Definitions

Littering Inadequate behavior by consumers which consists of carelessly or inadvertently discarding waste into the environment and other outdoor places in the public domain instead of disposal in appropriate waste receptacles such as ashtrays or waste bins.

Reach activity Communication activity aiming to make awareness for the LAS, which are available on/in the product directly or in the point of sale or digital trade engagement.

Impact activity Activity aiming to make awareness for the LAS via events, partnerships, and any other communication campaigns.

Scope

Included All markets in which PMI commercializes combustible cigarettes. Additionally, China, where we have a strategic cooperation agreement with CNTC, is included in scope.

Excluded PMI Duty Free markets and the U.S.

Calculation methodology

Proportion of PMI shipment volume covered by AL programs is calculated as:

Estimates and assumptions Markets are evaluated for compliance with the requirements of PMI's AL guidelines. considering all activities deployed between January 1 and December 31 of the respective year. This evaluation is performed in January of the following calendar year. For simplicity, when calculating the proportion of shipment volumes covered by AL programs, the full-year shipment volumes are considered.

Data management

For each market, the AL plans are reviewed and implemented, and AL programs are evaluated, documented, and approved by the regional teams on a rolling 12-month basis. Each calendar year starts with collection of the activity plans from the markets, followed by a mid-year health check to review AL program status vs. plans, and year-end consolidation and reporting period. The program results are consolidated and checked centrally to report on the global shipment volume covered by markets with an AL program in place for the respective year.

9 Proportion of shipment volume covered by markets with end-of-life take-back programs in place for smoke-free consumables

KPI description

As we grow our smoke-free business, we seek to address the post-consumer waste of our smoke-free product consumables by deploying take-back and recycling schemes.

When measuring the progress of our markets in providing consumers access to our end-of-life take-back programs, our criteria will evolve as the program matures. In the initial years, our strategy is to prioritize sales channels in which we have direct control, i.e., our brand retail including boutiques, shop-in-shops, corner shops, and e-commerce, in order to build awareness about the programs. Then, as we scale up, we will expand to our IQOS partners with whom we work closely on consumer engagement activities.

Currently, the capacity of third parties to recycle our consumables is limited because, for the main structural components' materials, such as cellulose acetate, few viable recycling solutions exist today. Therefore, the materials from our products that can be recycled from our smoke-free consumables depend on the locally available infrastructure and technical capabilities of contracted waste treatment operators. While recycling is our preferred recovery solution, if recycling of materials is not locally available as a viable or feasible solution, the incineration of smoke-free consumables with energy recovery remains an option, and in some cases incineration without energy recovery for HTUs.

First year of program launch

• 50 percent of direct retail channels (including boutiques, shop-in-shops, and embassies)

Second year of program launch

100 percent of direct retail channels, plus one of the following:

- Deployment of the program with at least 50 percent of IQOS partners
- Mail-in services
- Other indirect retail partners (scale dependent on trade partner footprint for the respective market)

Markets that have a different channel mix limited presence of brand retail or IQOS partners] may launch the program via other channels, such as indirect retail or mail-in services.

Additionally, before launching the program, markets must conduct a due diligence process, including legal, financial, and commercial review.

Definitions

End-of-life take-back programs Services offered to adult users of PMI smoke-free products, which enable them to return used or unwanted consumables to PMI's suppliers for disposal. This may include recycling, composting, or energy recovery of all or part of the returned consumable and may occur in the country in which the product is collected or be exported for treatment elsewhere, if not available locally.

IQOS partners Retailers with an *IQOS* dedicated space within their premises where experiences (e.g., immersive education, guided trial) and services are delivered to LAS or legal-age users (LAU) by the retailer staff.

Scope

Included All markets in which we commercialize smoke-free product consumables. Product consumables in scope are HTUs, e-vapor cartridges, and disposable vaping devices.

Excluded China, the U.S., and PMI Duty-Free market, Snus, Nicotine Pouches, Snuff, Moist Snuff, Snuff Leaf, Chewing Tobacco, Chew bags, Chewing Tobacco bits, other smokefree products (Lighters, Matches, Phone cards).

Calculation methodology



Estimates and assumptions When calculating the proportion of shipment volumes covered by consumables take-back program, the full-year shipment volumes are considered. Additionally, in markets with multiple smoke-free platforms (e.g., HTUs and e-vapor), but where the end-of-life take-back program only covers part of the portfolio, only the shipment volume of the covered platform/product is considered in the numerator of the calculation.

Data management

PMI markets are responsible for data collection regarding the coverage of direct and indirect points of sale, which is reported to the central team six months after launch of the program, and thereafter on an annual basis. Regional results are consolidated centrally for the annual global reporting of the proportion of shipment volume covered by markets with take-back programs in place for smoke-free consumables.





10 Proportion of PMI smoke-free devices with an eco-design certification

KPI description

To integrate sustainability principles into our design process, we endeavor to follow eco-design principles. Accordingly, we are seeking an ecodesign certification for our smoke-free devices.

Our interpretation of the term "eco-certification" is the achievement of an externally recognized sustainably designed product. To consolidate the achievement of PMI's 2025 goal, we are considering either a type 1, type 2 and/or type 3 product environmental statement, as defined by ISO 14020:2022, as constituting an "eco-certification."

Definitions

Environmental statement (ISO 14020 3.2.1) Information on one or more environmental aspects or environmental impacts of a product, which intends to inform an intended audience and intends to influence the market of this product. The ISO 14020:2022 standards defines three types of product environmental statements

- Type 1 Environmental labels and declarations Are awarded by a third-party accrediting body based on best-in-class performance among the product category. A product category is a standardized set of performanceoriented criteria for a defined scope of products, according to which product sustainability information is assessed, evaluated, and partly disclosed by an accredited body. The awarding body may be either a governmental organization or a private noncommercial entity.
- Type 2 Self-declared environmental claims Self-declared or externally audited adherence (communicated through a statement, symbol, or graphic or text) to internally developed standard.

• Type 3 - Environmental product declaration

Standardized set of rules, requirements, and guidelines for a defined product category by an accredited body, based on which a life-cycle assessment (LCA) can be conducted. The accredited body evaluates product performance against a set of indicators that allows comparability between products within the same category. This type of eco-design certification prescribes guidelines for similar products to disclose product information (without performance evaluation), mainly focusing on transparency rather than providing a ranking/score of product performance.

Scope

Included Electronic smoke-free devices designed by PMI, both HNB devices (holder and charger) and e-vapor devices

Excluded Disposable devices, device accessories, including caps, rings, door covers, cases, sleeves, wraps, power chargers and cables, trays, and electronic smoke-free devices designed by third-party manufacturers and commercialized by PMI. Smoke-free product consumables and limitededition devices are also out of scope.

Data management

Our aspiration is to have eco-design certifications for smoke-free devices which are launched as of the fourth quarter of 2025. Given the long-term nature of this aspiration, we have developed internal metrics based on key milestones that will allow us to track our progress in the interim years leading up to 2025.

11 Cumulative number of smoke-free electronic devices refreshed or repaired since 2021 (in thousands)

KPI description

In markets where we commercialize PMI smoke-free products, we aim to collect used devices and process them to improve their circularity, minimize e-waste, and maximize resource use. A key element of this strategy is our device second life program, which seeks to refresh and repair smoke-free devices for reuse.

The number of devices refreshed or repaired represents the number of devices that are processed in CIRCLE hubs and then received by our markets for reuse. The reuse of devices includes the commercialization and remarketing of the products to adult smokers or adult nicotineproduct consumers, replacement under warranty, or other consumer program offerings (e.g., lending program). These devices can be either a full mobility kit (charger, holder, and related accessories) or single line-up (either charger or holder).

Definitions

Refresh services Care and maintenance activities with respect to smoke-free devices, which may include unpacking, diagnostics, cleaning, battery charging, firmware update, cosmetic parts replacement, and repacking of devices allowing their reuse without functional repair.

Refreshed devices Smoke-free devices resulting from the refresh services that meet the agreed quality requirements to allow for their reuse as pre-owned devices.

Repair services Repair, care, and maintenance activities with respect to smoke-free devices, which may include unpacking, diagnostics, testing, cleaning, battery charging, and firmware update, cosmetic part or battery replacement, component harvesting, and repacking of devices allowing their reuse.

Repaired devices Smoke-free devices resulting from the repair services that meet the agreed quality requirements to allow for their reuse as pre-owned devices.

Serviced devices All smoke-free devices that go through care and maintenance, cleaning, firmware upgrade, and customization accessories (e.g., rings and door covers) for maintenance or replacement. Service is provided to adult users on the spot at IQOS service points or at home. This service is not available at the hubs.

Expired/Loss on Goods Destroyed Devices Devices that have passed their expiry date or that are not intended to be sold and therefore are destined for recycling.

CIRCLE hubs Any of one or more supplier-operated sites under direction of PMI for the purposes of carrying out services related to our CIRCLE program.

Services provided at the CIRCLE hubs generally include inspection, dismantling, disposal and recycling, and repair services, in addition to serving as a consolidation point for devices returned from various market affiliates.

Scope

Included Smoke-free electronic devices sold by PMI, including devices commercialized through licensing arrangements, and e-vapor devices. Additionally, expired/ Loss on Good Destroyed Devices that would otherwise be recycled, and which are shipped for repair (where possible) and subsequent reuse. Refresh Services and/or Repair Services have been developed as of IQOS 3 DUO (launched in 2019) and subsequent generations of devices with the blade or IQOS ILUMA Smartcore Induction System™.

Excluded Consumable products (including disposable e-vapor), device accessories, and serviced devices.

Calculation methodology

Cumulative number of devices refreshed or repaired and received by PMI markets from the respective hubs since January 2021 until December 31 of the reporting year.

Estimates and assumptions Devices might be refreshed or repaired multiple times over their lifetime. Each time a device is refreshed or repaired, it is accounted for in the respective year in which the activity occurs.

Data management

Source data on the number of devices repaired or refreshed and received by PMI markets is extracted from our SAP system monthly. Exceptionally for devices repaired or refreshed on which service is performed without change of ownership, the reporting is based on a packing list containing a unique code of the devices on which service was performed.





Operational Sustainability

Foster an empowered and inclusive workplace





KPI description

A key element to ensuring we nurture a more diverse culture that promotes both equity and inclusion is to improve gender diversity in senior roles.

Note: We also disclose the proportion of management positions held by women in our annual Integrated Report, which is calculated using the same methodology described in this document but considers employee headcounts in salary grade 10 and above.

Definitions

Employee headcount All active as well as inactive employees including employees on parental leave, medical/sick leave, unpaid leave or long-term disability.

Women For the purposes of measuring progress on gender equality, PMI considers women to include those employees who are identified as female based on official documentation (passport, national identity card, etc.).

Senior roles The term we generically use to refer to all positions in a defined salary grade 14 and above, regardless of their job title or function.

Management positions The term we generically use to refer to all positions in a defined salary grade 10 and above, regardless of their job title or function.

Salary grade (SG) Levels used to group jobs of similar value according to PMI's job evaluation methodology, which is based on Hay methodology. PMI uses 28 levels, starting from grade 1 and ascending to grade 28.

Scope

Included All employees captured in PMI's HR reporting tool.

Philip Morris International — Sustainability KPI Protocol 2023

Excluded Non-employee population (temporary agency workers, freelancers, merchandisers, IQOS coaches, consultancy, and outsourced services), benefit recipients (retirees or those who no longer have a working relationship with the company), fixed-term employees, and employees on salary continuation.

Calculation methodology

Proportion of women in senior roles (SG 14+) is calculated as:



Estimates and assumptions The calculation considers the total number of employees and the salary grade at a specific point in time; for year-end reporting, this is December 31 of the respective year.

Data management

On a daily basis, employee headcount data are transferred from PMI's HR reporting tool to PMI's data ocean (a corporate data warehouse solution). On a quarterly basis, the data are consolidated and analyzed in an internal dashboard. The data are validated centrally, prior to external annual reporting in our Integrated Report.

13 Proportion of employees with access to structured lifelong learning offers

KPI description

Maintaining and further developing human capital is critical to our employees and the success of PMI. Therefore, we seek to provide PMI employees with access to structured learning activities to meet personal and professional growth aspirations. Our lifelong learning offers include access to learning opportunities (e.g., courses, resources, sessions, and communities) provided by PMI that empower individuals to proactively develop skills relevant for current and future employability and performance.

We consider an employee to have access to structured lifelong learning offers if the employee has an account that allows access to the PMI-specific learning catalogue (FUSE) via an appropriately secure device, either provided by PMI or not (e.g., phone, tablet, personal computer). With this access, they can obtain license within 48 hours to external platforms upon request (e.g., Rosetta Stone, Udemy or EdEx).

Driven by our aspiration to reach a significant number of employees, the structured lifelong learning program leverages digital solutions. However, as some employees do not have access to PMI systems, we have set an aspiration to achieve full coverage of the population with access to our learning systems. Additionally, when digital access expands, we would expect the absolute number of employees with access to lifelong learning offers to also increase (and with it, the KPI).

Definitions

Access Employees are considered to have "access" when they can be granted access to learning solutions and have the appropriately secure device or personal computer from which to access the learning. This does not mean licenses to external platforms will be purchased for all employees outright. License usage is monitored to ensure sufficient licenses are available at any given point in time for any employee who requests one.

Employee headcount All active employees, as well as inactive employees including employees on parental leave, medical/sick leave, unpaid leave, or long-term disability, and those on salary continuation.

Lifelong learning While the term lifelong learning is widely used beyond PMI, the definition is not standardized. PMI defines lifelong learning as a form of self-initiated education that is focused on personal and professional development through informal or formal education. Lifelong learning opportunities at PMI go beyond the skills necessary to perform an employee's current job or to further understand PMI processes, systems, and strategies. Rather, the scope of learning opportunities covers capabilities essential to an employee's future employability and fulfillment.

Scope

Included All employees captured in PMI's HR reporting tools. Additionally, employees who leave PMI's employment from our Operations function will continue to have access to our external platforms of digitalized learning for a further 12 months following the termination of their full-time

Excluded Non-employee population (temporary agency workers, freelancers, merchandisers, IQOS coaches, consultancy, and outsourced services), benefit recipients (retirees or those who no longer have a working relationship with the company). and fixed-term employees classified as temporary or seasonal employees.

Calculation methodology

Proportion of employees with access to structured lifelong learning offers is calculated as:



Estimates and assumptions The calculation considers the employee status at December 31 of reporting year.

Data management

Data regarding the employees with access to lifelong learning offers (on PMI platforms and external learning platforms) are collected on a quarterly basis and consolidated centrally on an annual basis prior to reporting in the Integrated Report.





Improve the quality of life of people in our supply chain



4 Cumulative number of human rights impact assessments conducted since 2018, with findings addressed

KPI description

PMI's Human Rights Commitment is the cornerstone of our human rights strategy and commits PMI to managing work in accordance with the United Nations Guiding Principles on Business and Human Rights (UNGPs). Human rights impact assessments (HRIAs) are an integral part of our due diligence framework, and allow us to proactively identify risk, and mitigate potential adverse impacts in our operations and value chain. HRIAs are carried out by independent expert organizations based on a formal process in accordance with the UNGPs.

Definitions

Highest-risk countries Represent the countries assessed as highest risk for PMI from a human rights standpoint. They are determined based on key parameters, such as PMI's footprint (e.g., manufacturing operations, head office, or sourcing activities) and the country's human rights risk profile, as determined by internationally recognized indicators such as the Heidelberg Conflict Barometer, Freedom House Freedom of the World Index, U.S. Trafficking in Persons Report, and Transparency International.

Scope

Included When assessing which countries are of highest risk, we consider all countries where PMI operates or sources tobacco.

Excluded n/a.

Calculation methodology

The HRIAs are conducted in alignment with the UNGPs and its relevant methodology. After each HRIA, the external expert organization presents its findings and suggess ways to address issues identified. The report is shared with our local leadership team, who develops a time-bound action plan in collaboration with the relevant corporate functions. The action plan assigns responsibilities for implementation and progress measurement at the local level. While the implementation of these action plans often takes several years, for the purposes of reporting against this indicator, once an action plan has been approved by the local management (including key milestones and measurements of progress), we consider the "findings addressed."

To monitor and track the implementation of the action plans, on a biannual basis, markets that have ongoing action plans provide a status update to the central sustainability team. On an annual basis, we report the cumulative number of HRIAs conducted in the highest-risk countries from January 2018, with findings addressed.

The list of highest-risk countries for PMI from a human rights standpoint is determined and reviewed on a yearly basis in collaboration with independent expert organizations. If an assessment is carried out in a country which in subsequent years is removed from the list of top 10 highest-risk countries, we continue to count this assessment toward our target, given it was conducted at a moment in time during which the country was identified within the top 10 highest risk.

Data management

The Managing Director of the market in scope is responsible for the implementation of the action plan and determining whether a country assessment can be considered as completed, with findings addressed. The central Operations Sustainability team supports and guides the markets during the implementation of the action plan, receiving biannual status updates from the local teams.

KPI description

In 2022, we strengthened our approach on monitoring the quality of life of people in our supply chain by introducing the Sustainable Tobacco Supply Chain (STSC) framework. This new approach focuses on the full life cycle of tobacco production and targets actions toward the tobacco we purchase and use in our products.

Accordingly, as of 2022, we measure the prevalence of child labor among contracted farms supplying tobacco to PMI, whereas in previous years it was based on the total farm base of contracted farmers. However, our objective remains to reduce child labor in our tobacco supply chain, through influencing the rest of the industry, as well as our partners who operate in tobacco-growing countries, to accelerate actions to address sustainability challenges.

Prevalence of child labor within the total farm base of contracted farmers is monitored through the IPS due diligence framework. If incidences of child labor are identified, our suppliers are required to take immediate action.

Definitions

15 Prevalence of child labor among contracted farms supplying tobacco to PMI

Child labor Defined by the International Labour Organization (ILO), child labor is work that deprives children of their childhood, their potential, and their dignity, and that is harmful to physical and mental development. Under PMI's ALP Code, and in line with the ILO, the minimum age for admission to work is not less than the age at which compulsory schooling is completed and, in any case, is not less than 15 years old or the minimum age accepted by the country's laws, whichever age limit affords greater protection. No person under 18 should be involved in any type of hazardous work. In the case of family farms, a child may only help on the farm provided that the work is nonhazardous, and the child is at least 13 years old or above the minimum age for such work as defined by the country's laws, whichever affords greater protection.

Identified child labor cases Include prompt actions (observations by field technicians) and non-conformities (selfdeclarations) on contracted tobacco farms supplying tobacco to PMI, reported through the internal monitoring data recorded by field technicians or contracted service providers in markets where PMI sources tobacco from.

Prompt action (PA) Situation that is recorded when, during a farm visit, the field technician or contracted service provider physically observes either a type 1 or type 2 situation:

- Type 1 Situations where a person's physical or mental integrity is at risk, children, or a vulnerable group (e.g., pregnant women and/or nursing mothers) are working and in danger, or workers might not be free to leave their job on a tobacco farm.
- Type 2 Situations where a person's well-being is at risk and the farmer will need additional time and support to remediate the issue (e.g., lack of accommodation, nonpayment of minimum wage, or lack of written contracts).

Non-conformity (NC) Situation that is recorded when a field technician or contracted service provider does not physically observe a violation of the ALP Code, but, through engagement with the farmer, spouse, or worker (for their own children), identifies a risk that a violation is likely to occur or has occurred. There are two types of non-conformities:

- **Self-declaration** Declaration confirming the occurrence of a situation (equivalent to a prompt action), although not witnessed by field technicians or contracted service provider. (e.g., a farmer declares his 14-year-old child harvests tobacco).
- Risk Observation or declaration that represents a risk which, if not addressed, could evolve into a prompt action. (e.g., the farmer is not aware of the minimum working age).







15 Prevalence of child labor among contracted farms supplying tobacco to PMI

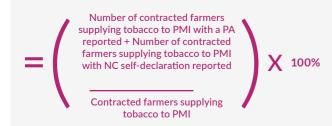
Scope

Included Contracted farmers supplying tobacco to PMI.

Excluded Farmers (within PMI's supplier farm base and eligible farmers) who have not supplied tobacco to PMI and purchased tobacco volumes for which labor practices and adherence to our ALP Code have not been systematically monitored. Additionally, all other suppliers of materials and services are out of scope for the purposes of reporting the prevalence of child labor in our tobacco supply chain. "Risk" non-conformities are not included in scope of the calculation.

Calculation methodology

Prevalence of child labor among contracted farms supplying tobacco to PMI is calculated as:



Notes on the above calculation:

- If one farmer has multiple prompt actions or nonconformities raised during the reporting period (multiple incidences of same child, multiple children in same instance), this is counted only once.
- When an identified child labor case is raised and resolved (field technician has verified the corrective action developed in response to the prompt action or non-conformity has been properly implemented) within the reporting period, this identified case is included in the above calculation.

Estimates and assumptions PMI Integrated reporting is on a calendar-year basis from January to December. Therefore, we report all PA and NC for the tobacco which is purchased within the calendar year. These PA and NC are based on monitoring data which were reported during the tobacco crop stage and may have physically occurred in the preceding year(s) (e.g., the tobacco may be purchased in year n, though due to the timing of the crop cycle or tobacco leaf inventory movements, the respective crop was actually grown and harvested in the preceding year(s) (n-1 or n-2). All PA and NC, including self-declarations, occurring on contracted farms supplying to PMI tobacco purchased in that calendar year are in scope for reporting, regardless of whether the contract has been renewed for the next crop season.

Data management

Data regarding prompt actions and non-conformities are recorded in the third-party leaf supplier's or PMI leaf operations monitoring systems. On a monthly basis, consolidated data for all contracted farmers supplying tobacco to PMI is provided by third-party leaf suppliers and PMI leaf operations, which is then reviewed and consolidated regionally. For suppliers or sourcing markets where disaggregated reporting is not feasible, third-party suppliers submit an annual aggregated report. On an annual basis, prior to external publication, the data are aggregated and validated centrally.

1 Proportion of contracted farmers supplying tobacco to PMI who make a living income

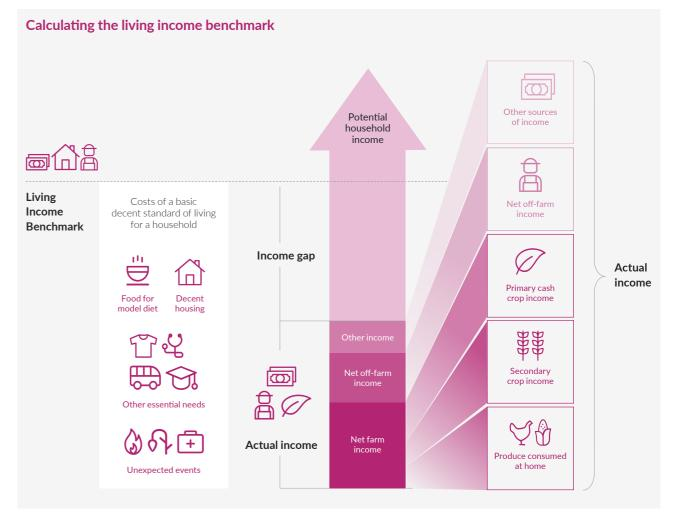
KPI description

To foster socioeconomic well-being and address social inequality and labor-related issues in our tobacco supply chain, we seek to ensure that all contracted farmers supplying tobacco to PMI make a living income by 2025. To measure progress toward this aim, income data for contracted farmers supplying tobacco to PMI are collected by PMI leaf operations, third-party leaf suppliers, or third-party partners in all countries where PMI sources tobacco and assessed against the relevant living income benchmark.

Definitions

Business for Social Responsibility (BSR) Benchmarks provide living wage benchmarks in higher-income countries from which we source tobacco. BSR uses the living wage estimates, adjusted based on the reference family size, to define the relevant living income benchmarks.

Living income The net annual income required for a household to afford a decent standard of living for all its members and applies to, for example, self-employed farmers. The living income value can be the result of a full benchmark, a reference value, or an internal desktop exercise.



Note: Visual adapted from the Living Income Community of Practice (source).





1 Proportion of contracted farmers supplying tobacco to PMI who make a living income continued

Full benchmarks are conducted in line with the methodology of Anker Research Institute, and are specific for low- and middleincome countries. They are developed through analysis of secondary data, and adjusted using on-the-ground field visits.

Reference values are relevant for low- and middle-income countries, and can be utilized as an alternative to the full benchmark. They are provided by the Anker Research Institute and represent typical or average living incomes for rural and urban areas within each country. They are not location-specific, and so are not representative of region or city.

Regional adjustment The regional adjustment methodology was introduced in 2022 by the Anker Research Institute. It relies on previous full benchmark assessments conducted in the country to create regional benchmarks by splitting the country into regions that share similar characteristics. If needed, these benchmarks are complemented with on-the-ground adjustments. The regional adjustments are specific to low- and middle-income countries.

Internal desktop exercise value The value that is calculated internally by following the Anker methodology, in absence of an official calculation (full benchmark, reference value, regional adjustment, or BSR Benchmark).

Family size adjusted benchmark. The adjustment to the average benchmark based on a specific family size and used in Household Dependency Modelling. The methodology for this calculation is sourced from the Organization for Economic Co-operation and Development (OECD) family equivalency scale.

Farmer income The income of a farmer, including both onfarm and off-farm income, net of production cost, as well as remittances, grants, other subsidies, or addbacks.

Housing addback is applied in those cases where farmers own their own houses and do not incur rental expenses that are included in the benchmark values.

Scope

Included Contracted farmers supplying tobacco to PMI.

Excluded

- Farmers (within PMI's supplier farm base and eligible farm base) who have not supplied tobacco to PMI
- PMI tobacco purchased volume for which monitoring data on farmer's income is not available
- Supply Chain Type 3 markets/suppliers¹
- New markets that PMI started sourcing from after 2021
- Volumes coming from crops prior to 2021/2022 (depending on crop calendar) that fell into calendar years prior to 2022

Calculation methodology

Farmer income PMI's third-party leaf suppliers and PMI leaf operations calculate farmer income, both tobacco and non-tobacco income, considering only legal sources of income both in terms of type of activity and minimum age limitations.

Tobacco income is estimated using data collected during the field monitoring and supplier or PMI leaf operations own estimates. Typically, income from tobacco is calculated considering the contracted hectares, yield, price, and cost of production. Non-tobacco income is estimated through either third-party farmer income studies or internal desktop

- Farmer income studies are performed by third parties, specialized in data collection and familiar with the local context, culture, and language. These studies are based on a representative sample size selected from the eligible farmer base to represent the pre-defined segments (typically based on contracted tobacco area). Data collection consists of quantitative data (such as surveys to understand the different income sources (e.g., complementary crops, offfarm income, or remittances)) and/or qualitative data (such as individual farmer interviews and focus group discussions).
- Where farmer income studies are not available, PMI thirdparty leaf suppliers or PMI leaf operations perform internal desktop analyses. For internal desktop analysis, other nontobacco income sources are estimated based on averages using publicly available data (e.g., government-released statistics) or internal representative sample surveys.

Household Dependency Model During 2022, as our Living Income Program became more sophisticated and mature, we developed a more granular approach to analyze farmers' income, based on extensive research on existing methodologies. More specifically, we explored ways to further segment our most vulnerable farmer base in order to account for household size (instead of relying on averaged family size data). Doing this enables us to compare, in a more granular way, the farmers' income with the relevant family size adjusted benchmark and assess whether they achieve the equivalent living income benchmark for their family size or not, thereby allowing us to better identify potential income gaps and help focus our efforts on the most vulnerable households.

This second layer of segmenting was introduced in 2023² and is only conducted on those segments of farmers who are below living income, where further granularity is required to determine which of the farmers in these segments are truly below the living income value relevant for their family size.

Living income benchmark At PMI, the Anker methodology has been identified as the foundational methodology to establish living income benchmarks in the identified priority and low- to middle-income countries sourcing markets. It is the predominant methodology used and is widely accepted in the living income community. Where a living income benchmark (official benchmark, reference value, or regional adjustment) is established by the Anker Research Network, PMI suppliers and PMI leaf operations shall use the same value for the respective sourcing location.

In case full benchmarks or reference values are not (yet) available, an internal desktop analysis is performed as a starting point by applying the Anker methodology and using secondary data available from official websites (government, universities, or reputable organizations). The benchmark is updated annually, to account for the volatility of the country's economy, measured by economic indicators such as inflation.

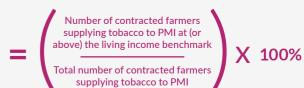
As the current Anker methodology is not applicable in higherincome countries, for these, PMI uses benchmarks from BSR.

Consolidated KPI On an annual basis, inputs from each region are consolidated globally to calculate the number of farmers achieving a living income as a proportion of the total contracted farmer base supplying to PMI, within the respective period. The calculation is based on an analysis of the farmer base which is typically segmented at market level according to the contracted tobacco area:

- If the average farmer income is greater than the living income benchmark, then all farmers within the segment are reported as achieving the living income benchmark.
- If the average farmer income is lower than the living income benchmark, then all farmers within the segment are considered as not achieving a living income benchmark. In these cases we conduct a second laver of household dependency modelling, where we sub-segment this group of farmers further based on family size and assess, using family size specific benchmarks, which sub-segments are still not meeting the living income value required for their specific family size. Those sub-segments that are still below the specific family size adjusted benchmark are considered as not achieving living income, while those sub-segments that are above their family size adjusted benchmark are considered achieving the living income.

This analysis is repeated for each segment and the final percentage of farmers achieving a living income is calculated.

Proportion of contracted farmers supplying tobacco to PMI who make a living income is calculated as:



Data management

All data regarding farmer income are collected and managed by PMI third-party leaf suppliers or PMI leaf operations monitoring systems. On an annual basis, following the conclusion of the tobacco packing completion in each sourcing market, the final data for all contracted farmers supplying tobacco to PMI are uploaded into PMI's reporting system. The reporting on living incomes is based on the 12-month period preceding the end of the tobacco crop season in the respective country.

Each PMI regional leaf team validates the farmer income data uploaded by PMI's third-party leaf suppliers and, upon successful review, PMI leaf operations and central team aggregates and validates the global results for annual reporting.

2 The methodology requires updated family size definitions for our farm profile data, and a resulting detailed and robust set of family size data for each farmer's family Considering this preparatory work, we were only able to implement this secondary layer of modelling for Indonesia in 2023. As of 2024, household dependency modelling will be applied for all markets/farmer segments below living income.



¹ Those markets/suppliers where there is an intermediary entity between PMI's suppliers and the farmers. This intermediary can be in the form of a, but not limited to, governmental organization, auction provider, or third-party supplier.



Tackle climate change

17 Net carbon emissions scope 1 + 2 (metric tons)

KPI description

PMI has set ambitious targets to reduce its scope 1+2 emissions, including a science-based target to reduce absolute emissions in line with a 1.5°C scenario, and a goal to achieve carbon neutrality (scope 1+2) by 2025.

Definitions

Carbon neutrality Aligned to the working definition of the Science Based Target initiative (SBTi), individual actors are carbon neutral when CO₂e emissions attributable to an actor exclusively claimed by the actor, such that the actor's net contribution to global CO₂e emissions over a given time period (e.g., one year) is zero. Carbon neutrality is an intermediate step toward net zero, as it happens before the net-zero emissions state, and it can be reached using carbon credits (offsetting) or with mitigation activities within the value chain (insetting) (source: SBTi, UNFCCC Race to Zero, et al.).

Offsetting The act of compensating or canceling out all, or a portion of, the GHG emissions released to the atmosphere through investments in activities that reduce or remove an equivalent amount of GHG emissions and that are located outside the boundaries of the organization or a particular product system. Such investments are often in the form of purchasing a carbon credit. Offsetting is effectuated by purchasing and retiring an amount of carbon credits equivalent to the volume of GHG emissions that is being compensated (source: Voluntary Carbon Market Initiative, 2021).

Insetting The term "insetting" is used to refer to a company's efforts to prevent, reduce, or remove emissions within its own supply chain, but outside of its operational boundaries. The SBTi considers such insetting measures to be distinct from efforts to "compensate," instead proposing that insetting measures are directly accounted for in a company's efforts to abate all its supply chain emissions as it pursues its net-zero target. See glossary in PMI's Low Carbon Transition Plan.

Scope 1 GHG emissions Direct GHG emissions that occur from sources that are owned or controlled by PMI, for example, emissions from combustion in owned or controlled boilers, vehicles, etc.; emissions from chemical production in owned or controlled process equipment.

Scope 2 GHG emissions Indirect GHG emissions from the generation of purchased or acquired electricity, steam, heat, or cooling consumed by PMI.

Location based Emissions from electricity consumption calculated based on the national grid of the country where the facility is located, without taking into consideration an actor's

Market based Emissions of the specific providers that PMI has purposefully chosen (i.e., factories that purchase green electricity).

Biogenic emissions The direct CO₂e emissions generated by the combustion of biofuels

Scope

The baseline year chosen for reporting is 2019. The reporting period of GHG emissions is aligned with PMI's financial reporting, which is calendar year, i.e., January 1 until December 31.

Included Gases included are carbon dioxide, methane, and nitrous oxide. The geographic and physical boundaries set for scope 1+2 emissions reporting are:

- Manufacturing: All emissions from PMI-owned manufacturing sites (emissions from third-party manufacturing sites are included in scope 3 emissions)
- PMI's fleet
- Warehousing: PMI-owned or PMI-operated warehouses
- Offices: PMI-owned or PMI-operated office spaces
- Others: other facilities under PMI's operational control such as data center

In line with the GHG Protocol guidelines, biogenic emissions are reported separately from scope 1+2 GHG emissions; however, we include them in our scope 1+2 science-based

Excluded The following items are excluded from our reporting as they have been assessed against materiality threshold defined as 5 percent of total scope 1+2 emissions:

- IQOS stores1
- HFCs, PFCs, SF4, or NF3 gases
- Energy consumed by electric vehicles
- All exclusions are assessed annually

Calculation methodology

Methodology and conversion factors PMI's scope 1+2 emissions are calculated in accordance with the GHG Protocol's "A Corporate Accounting and Reporting Standard" (2004). Scope 2 emissions are calculated using the locationbased and market-based reporting methods in adherence with the GHG Protocol's "Scope 2 Guidance" (2015).

To calculate scope 1+2 emissions, fuel consumption by type, as well as acquired electricity, steam, heat, or cooling consumed by PMI, is transformed, if needed, to energy units using standard conversion factors and calorific values.

Thereafter, to convert energy units to CO₂e emissions, CO₂e emission factors per energy type and country are used. PMI sources emission factors from the U.K. government's GHG Conversion Factors for Company Reporting and the International Energy Agency's (IEA) Emissions Factors. In line with the GHG Protocol guidelines, PMI reports both marketbased and location-based CO₂e emissions.

Our methodology takes a conservative approach and uses location-based emission factors unless 100 percent of the electricity purchased is certified green electricity, in which case we assume zero emissions. Where a PMI affiliate classifies their electricity as green, a green energy certificate must be submitted to the central sustainability team for validation and meet the GHG scope 2 emissions protocol requirements. Such certificates are verified externally by third parties as part of the annual data verification process.

Verification of offsetting and insetting credits PMI has put in place offsetting and insetting programs that comply with rigorous international standards. Selected projects are certified against the Verified Carbon Standard (VCS)² and additionally some carry the Climate Community and Biodiversity Standard (CCBS).3

The principles at the basis of the VCS define generated credits as real, triggering additional GHG emission reduction in comparison with business as usual, and projects are assessed using a technically sound GHG emission reduction quantification methodology specific to each project type. The VCS methodologies further ensure that projects delivering credits meet, among others, the criteria of permanence, avoided leakage, and double counting. It also requires that the emission reduction units are verified by an independent and accredited third party with credits that can be issued after the emission reduction has taken place and has been verified through an audit.

The CCBS, on top of VCS, evaluates land management projects from the early stages of development through implementation and fosters the integration of best-practice and multiple-benefit approaches into project design and implementation. The CCBS can also be applied to projects that reduce GHG emissions from deforestation and forest degradation or projects that remove carbon dioxide by sequestering carbon or other land management.

Data management

On a monthly basis, the amount of energy consumed in PMI's direct operations (scope 1+2), by type of energy source⁴ are reported in PMI's central environmental management system. Input data include:

- Manufacturing sites: the amount of energy consumed by type of energy source based on invoiced amounts or consumption reports from suppliers
- PMI's fleet: the kilometers travelled, and respective fuel consumed, by the vehicles in our fleet are recorded in PMI's central environmental management system
- Warehouses, offices and others: data on the amount of energy consumed are collected on a quarterly basis based on purchased quantities derived from consumption reports or invoiced amounts

Following the raw data input and validation of the consumption data into PMI's central environmental management system, the system automatically calculates the resulting CO₂e emissions for manufacturing sites, fleet, offices, and warehouses. All data are validated by PMI-accountable subject-matter experts or third-party representatives. For external reporting purposes (e.g., PMI's Integrated Report and CDP submissions), the consolidation of CO₂e emissions is done by PMI's Central Operations Sustainability team.

Restatement of baseline In line with the maximum exclusion amount for scope 1+2 as defined by the SBTi, PMI applies a significance threshold of +/-5 percent for restatement of baseline emissions. On such occasions, the baseline year is recalculated, to reflect changes in the company that would otherwise compromise the consistency and relevance of the reported GHG emissions information. All restatements of the baseline are validated by the responsible PMI head of function and verified by the third-party verifier.

Data Verification The scope 1+2 GHG emissions are reviewed and verified annually by an external third party according to ISO 14064-3:2019 and verification statement is published on PMI.com.



 See the external verification statement from SGS for scope 1+2 here

- 1. As of 2022 a minor portion of PMI's retail stores have been included in the scope 1+2 emission
- 2. verra.org
- 3. climate-standards.org
- 4. Energy sources include fossil fuels (diesel, fuel oil, natural gas, petrol, LPG, and coal), biofuels (biodiesel, bioethanol, biomass), district steam, district heating, and electricity (renewable vs. non-renewable, split according to source (solar, wind, biofuel).





(B) Absolute carbon emissions reduction in scope 3 versus 2019 baseline (in line with science-based target)

KPI description

PMI works with carbon experts to develop a full "value chain" carbon footprint model, to help measure emission reductions. The value chain model calculates the carbon emissions for each relevant scope 3 category and combines these with the scope 1+2 results (described above). Efforts to reduce absolute scope 3 emissions in line with the 1.5°C pathway are critical to PMI's broader ambition to achieve net-zero GHG emissions across its full value chain (scope 1+2+3) by 2040.

Science-based targets SBTi is a partnership between CDP. the UN Global Compact, World Resources Institute (WRI), and the World Wide Fund for Nature (WWF). Science-based targets provide a clearly defined path to reduce emissions, helping prevent the worst impacts of climate change and futureproof business growth. Targets are considered "science-based" if they are in line with what the latest climate science deems necessary to meet the goals of the Paris Agreement - limiting global warming to 1.5°C above pre-industrial levels.

Scope 3 GHG emissions Indirect emissions that are a consequence of the activities of PMI. All scope 3 categories have been assessed for inclusion within the model, applying a materiality threshold defined as 5 percent of total scope 3 emissions and in accordance with the "Corporate Value Chain (scope 3) Accounting and Reporting Standard."

Definitions

Net zero The Intergovernmental Panel on Climate Change (IPCC) defines net zero as the point when "anthropogenic emissions of greenhouse gases to the atmosphere are balanced by anthropogenic removals over a specified period." Individual actors such as companies or public entities are considered to have reached a state of net zero when: an actor reduces its emissions following science-based pathways, with any remaining GHG emissions attributable to that actor being fully neutralized by like-for-like removals (e.g., permanent removals for fossil carbon emissions) exclusively claimed by that actor, either within the value chain or through purchase of valid offset credits.

Calculation methodology

PMI has a full value chain carbon footprint model in place, aligned with the GHG Protocol international guidelines. For details on this methodology, scope, and data collection process, please refer to PMI's value chain Carbon Footprint Executive Summary. The value chain model is calculated to align with the accepted international standard for GHG value chain modelling "Corporate Value Chain (scope 3) Accounting and Reporting Standard" published by the GHG Protocol.

Data Verification PMI's scope 3 GHG emissions are reviewed and verified annually by an external third party according to ISO 14064-3:2019 and a verification statement is available on PMI.com.



See the external verification statement from SGS for scope 3 here



KPI description

FLAG targets apply to a company's Forest, Land and Agriculture related emissions up to the farm gate, including CO₂e emissions related with land use change (e.g., deforestation, forest degradation, conversion of wetlands, peatland burning), land management (e.g., N20 and CH4 from enteric fermentation, biomass burning, application of fertilizers, manure management) and carbon removals and storage (e.g., carbon sequestration from improved forest management, agroforestry, afforestation, soil organic carbon, biochar, technological). PMI has set a science-based target to achieve a 33.3 percent reduction in scope 3 FLAG GHG emissions by 2030 versus 2019 baseline.

Definitions

Science-based targets SBTi is a partnership between CDP, the UN Global Compact, World Resources Institute (WRI), and the World Wide Fund for Nature (WWF). Science-based targets provide a clearly defined path to reduce emissions, helping prevent the worst impacts of climate change and future-proof business growth. Targets are considered "science-based" if they are in line with what the latest climate science deems necessary to meet the goals of the Paris Agreement—limiting global warming to 1.5°C above pre-industrial levels.

Scope 3 FLAG GHG emissions Indirect emissions that result from PMI's acquisition of raw materials with a biogenic origin, including but not limited to tobacco, pulp and paper materials, packaging materials, ingredients, and others.

Calculation methodology

PMI has a full value chain carbon footprint model in place, which includes Scope 3 FLAG emissions. Our carbon footprint model is aligned with the GHG Protocol "Corporate Value Chain (Scope 3) Standard" (2011) and "Land Sector and Removals Guidance" (2023). For more details on PMI's accounting methodology, scope, and data collection process, please refer to PMI's value chain Carbon Footprint Executive Summary.

Data Verification PMI's scope 3 FLAG GHG emissions are reviewed and verified annually by an external third party according to ISO 14064-3:2019 as part of PMI's carbon footprint verification. The verification statement is available on PMI.com.



See the external verification statement from SGS for scope 3 FLAG emissions here







Preserve nature



20 Proportion of tobacco purchased at no risk of net deforestation of managed natural forest and no conversion of natural ecosystems

KPI description

PMI issued an updated Zero Deforestation Manifesto in 2021, in which the company reinforced its commitments to measure the impact on forests linked to PMI's supply chain. Having achieved zero gross deforestation of primary and protected forests in our tobacco supply chain in 2020, PMI has furthered its commitment by targeting zero net deforestation of managed natural forest and no conversion of natural ecosystems by 2025 for all its tobacco suppliers.

PMI takes a risk-based approach to monitoring deforestation in the tobacco supply chain. As the risk of deforestation related to the curing of Virginia flue-cured tobacco is considered material, a detailed monitoring process has been established to ascertain the sustainability and traceability of 100 percent of the wood fuel used to cure tobacco by contracted farmers. Additionally, on an ongoing basis, the risk of deforestation of all tobacco-growing areas (TGAs) is monitored using externally available geophysical input data to assess the changes in forest coverage and natural ecosystems inside the TGAs. This combination of detailed monitoring of potentially high-risk activities and ongoing monitoring of all tobacco-growing areas forms the basis of PMI's risk-based approach to monitoring deforestation risk in our tobacco supply chain.

Definitions

Zero Deforestation Manifesto 2.0 (ZDM 2.0) Published in 2021, the ZDM 2.0 outlines PMI's commitments to zero gross and zero net deforestation—covering all our relevant tobacco leafsourcing areas (tobacco-growing areas) and defines expectations against zero gross deforestation of primary and protected forests and zero net deforestation for natural managed forests in our supply chain.

Zero gross deforestation Aggregate deforestation for a given natural forest area (e.g., a forest reserve or natural park within the tobacco or pulp and paper supply chain); without deduction for reforestation or other compensation activities.

Zero net deforestation The difference in forest area between two points in time, taking into account both losses from deforestation and gains from forest regeneration and restoration. Net deforestation is measured with reference to a given geographic area (e.g., a district, state, nation, or globe) and a given timeframe.

Cut-off date As defined by the Accountability Framework Initiatives (AFi, 2020), the cut-off date is "the date after which deforestation or conversion renders a given area or production unit non-compliant with no-deforestation or no-conversion commitments." The set cut-off date for PMI applies to all current and future suppliers. Therefore, any new supplier have to demonstrate their adherence to PMI's commitment of no deforestation as of 01 of January 2019, regardless of the year in which their engagement with PMI commenced.

Deforestation Loss of natural forest area as a result of: (i) conversion to agriculture or other non-forest land use; (ii) conversion to a tree plantation; or (iii) severe and sustained degradation (AFi, 2020).

Tobacco-growing areas (TGAs) Geographical space that includes farm area where tobacco cultivation takes place and the potential area of impact on nature that tobacco-related activities

Tree plantation A forest predominantly composed of trees established through planting and/or deliberate seeding that lacks key elements of a natural forest native to the area, such as species composition and structural diversity.

Tree plantations generally have one or a few tree species and tend to include one or more of the following characteristics:

- Planted on cleared land
- Intensive use of chemical inputs (fertilizers, pesticides)
- Harvested regularly
- Trees are of even ages, and
- Products from the plantation are managed and processed for commercial production

Natural ecosystem An ecosystem that substantially resembles—in terms of species composition, structure, and ecological function—one that is, or would be, found in a given area in the absence of major human impacts. This includes human-managed ecosystems where much of the natural species composition, structure, and ecological function are present (AFi, 2020). For the scope of this document, the relevant ecosystems are peatland, wetland, savannah, grassland, and semi-forest formations.

Natural forest Forests that possess many or most of the characteristics of a forest native to the given site, including species composition, structure, and ecological function.

Primary and protected forest Forests that have not been subject to major human impacts in recent history and possess many or most of the characteristics of a forest native to the given site, including species composition, structure, and ecological function. More specifically, PMI's definition of primary and protected forest are those located inside PMI TGA (see definition on page 34) that are mapped using publicly available sources.

Wood fuel All types of biofuels derived directly and indirectly from trees and shrubs grown on forest and non-forest lands, from silvicultural activities, harvesting, and logging, as well as industrial by-products, timber-based fuels such as firewood, pellets, woodchips, and briquettes.

Sustainable wood fuel Includes wood fuels derived from:

- Legal plantations that are sustainably managed, including on-farm planting
- A sustainably managed secondary forest or degraded forest with no measurable deforestation by spatial analysis tools
- Identified invasive exotic species that have not been planted and require removal according to a thorough ecological

Sustainable wood fuel excludes wood fuels derived from:

- Unsustainable managed natural forests where deforestation is measurable by spatial analysis tools or on-site inspection visits
- Plantations resulting from conversion of natural forests after the set cut-off date

Scope

Included Any forest type and forest management that can be directly or indirectly (e.g., biomass for energy in tobacco curing) linked to PMI's tobacco supply chain. Natural ecosystems that may not be entirely forested, like peatland or savannah, or unique ecosystems such as the Cerrado in Brazil or the Miombo forest in Mozambique, are also in scope. All tobacco-growing areas covered by PMI's Integrated Production System (IPS) and monitored by field technicians or contracted service providers for adherence to GAP and ALP.

Excluded Loss of forest area resulting from natural disturbances that are part of the natural life cycle of forests and characteristic of ecosystem formation and evolution are not considered in scope of our deforestation commitments. Artificial plantations.

Calculation methodology

Monitoring and verification framework To ensure adherence and measure progress toward PMI's zero deforestation commitments, PMI provides third-party leaf suppliers, PMI leaf operations, and contracted farmers with guidelines to deploy a monitoring and verification system (here), including measurement criteria. The monitoring and verification framework for deforestation in PMI's tobacco supply chain can be broken down into three main activities.

The first activity is defining and mapping forest types in TGAs. GPS coordinates of the TGAs, collected by thirdparty leaf suppliers and PMI leaf operations, are mapped against publicly available sources of forest cover to define the forest types contained within the TGAs. Forest types include primary and protected forests, managed natural forests, or natural ecosystems.

Second, the monitoring of deforestation risk is carried out. This is typically done at two levels:

1. Supply chain inputs: A monitoring framework for sustainable curing fuels is applied to all TGAs in which Virginia flue-cured tobacco is cultivated due to the associated material risk for gross and net deforestation. Accordingly, all suppliers of Virginia flue-cured tobacco must record and verify the sources of the wood fuel used to cure tobacco. A third-party auditor assesses conformity with the monitoring framework to ascertain sustainability and traceability of 100 percent of the fuel used to cure tobacco by contracted farmers.





20 Proportion of tobacco purchased at no risk of net deforestation of managed natural forest and no conversion of natural ecosystems continued

- **2. Landscape analysis** is applied to all TGAs, which combines the GPS data of the TGAs with forest cover maps from Global Forest Watch or equivalent platforms to assess the change in forest cover and conversion of natural ecosystems over a defined period. PMI conducts this analysis on an annual basis and the results provide an indication of the intrinsic risk toward gross and net deforestation and/or conversion of natural ecosystems.
- **3. The identified deforestation risk** is to be verified. For each Virginia flue-cured market, the verification is conducted by the third-party auditor. The outcome is an opinion of compliance against the monitoring framework on tobacco-curing fuel. Additionally, when the annual landscape analysis indicates an intrinsic risk of a deforestation event in the TGA, such an event needs to be further confirmed through groundtruthing (i.e., on-site validation) or, when ground-truthing is not applicable, through verification of the declaration of farmer/ supplier or validation of supporting documents.

If zero net deforestation is detected by the monitoring framework indicating unsustainable volumes of firewood from managed natural forests, the number of hectares impacted will be compensated to showing that activities to reach the zero net balance are developed at the end of 2025. Compensation activities must follow the guidelines from the mitigation hierarchy (avoid, minimize, restore, transform) and will have to be proven by a dedicated impact assessment to validate the intervention has contributed to generate or restore a natural ecosystem. Regular suppliers, TGAs, and markets will be recognized as having achieved zero gross deforestation or zero net deforestation and no conversion of natural ecosystems when the results of the external audit will show full compliance with the principles and indicators of the monitoring framework. New suppliers, TGAs, and markets will be recognized as having achieved zero gross deforestation when landscape risk analysis is performed, and when the external audit shows full compliance to the zero gross compliance requirement defined in our monitoring framework. Zero net deforestation will be recognized as achieved by new suppliers/markets if traceability and sustainability requirements as described in our monitoring framework is achieved, and when the external audit shows full compliance to the zero net compliance requirement defined in our monitoring framework.

Calculation methodology

Proportion of tobacco purchased at no risk of net deforestation of managed natural forest and no conversion of natural ecosystems.



In cases wherein there will be a tobacco volume purchased from a new market, the percentage of tree cover loss is to be discounted from the zero net calculation.

Estimates and assumptions Total tobacco purchased by PMI is based on a full calendar year (January through December) considering the January through September actual purchased volumes, combined with the forecasted volume for the period October through December.

Data management

Supply chain inputs are managed via third-party leaf supplier's data collection processes and reported in PMI's proprietary curing fuel data monitoring system twice a year. For the mapping of forest types contained within each TGA, PMI recommends third-party leaf suppliers and PMI leaf operations use the Hansen global forest maps available at Global Forest Watch (GFW). This mapping is maintained in PMI's Geospatial analysis tools, with the landscape risk analysis updated on an annual basis following the GFW update in Q4.

Following the verification process, on an annual basis, the results of the tobacco supply chain inputs and landscape risk analysis are consolidated centrally to report the global figure of the proportion of tobacco purchased at no risk of net deforestation of managed natural forest and no conversion of natural ecosystems in PMI's tobacco supply chain.

Data Verification In addition to verification of the supply chain inputs and any deforestation events as identified by the landscape analysis, prior to external reporting, the program auditor verifies PMI's assertion of compliance on the global consolidated tobacco purchased figure at no risk of net deforestation of managed natural forest and no conversion of natural ecosystems.



HeadquartersPhilip Morris International Inc.

677 Washington Blvd.
Stamford, Connecticut
USA

www.pmi.com

Operations Center Philip Morris Products S.A. Avenue de Rhodanie 50 1007 Lausanne Switzerland